Quarterly Working-Age Benefit Numbers – September 2017

① Unless otherwise noted: quarterly numbers presented in this document are as at the end of the quarter and clients reported on are working-age (i.e. 18-64 years).

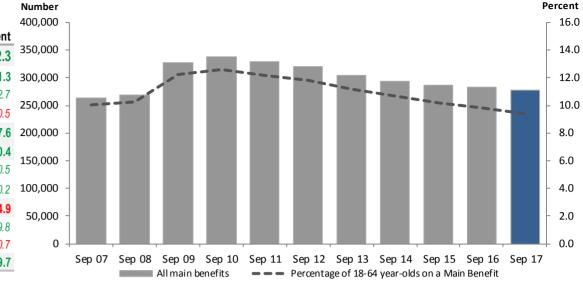
2. Main benefits over time

MINISTRY OF SOCIAL DEVELOPMENT TE MANATÚ WHAKAHIATO ORA

1. Benefit categories and sub-categories

ept. 2016 277,220 -6,655 (-2.3%)	Benefit Category				
	All main benefits				
120,726 -1,558 (-1.3%)	Jobseeker Support (JS) Work Ready				
59,502 -4,870 (-7.6%)	Health Condition or Disability				
	Sole Parent Support (SPS)				
92,847 -410 (-0.4%)	Supported Living Payment (SLP)				
	Health Condition or Disability				
	Carers				
1,878 739 (64.9%)	Youth Payment / Young Parent Paym				
	Youth Payment (YP)				
2,267 -556 (-19.7%)	Young Parent Payment (YPP)				
	Other main benefits				

	Quarter			Quarterly change		Annual change	
Benefit Category	Sept 16	June 17	Sept 17	Number	Percent	Number	Percent
All main benefits	283,875	276,331	277,220	889	0.3	-6,655	-2.3
Jobseeker Support (JS)	122,284	118,776	120,726	1,950	1.6	-1,558	-1.3
Work Ready	66, 115	63,029	64, 299	1,270	2.0	-1,816	-2.7
Health Condition or Disability	56, 169	55, 747	56,427	680	1.2	258	0.5
Sole Parent Support (SPS)	64,372	60,631	59,502	-1,129	-1.9	-4,870	-7.6
Supported Living Payment (SLP)	93,257	92,991	92,847	-144	-0.2	-410	-0.4
Health Condition or Disability	84, 591	84,331	84, 201	-130	-0.2	-390	-0.5
Carers	8,666	8,660	8,646	-14	-0.2	-20	-0.2
Youth Payment / Young Parent Payment	1,139	1,649	1,878	229	13.9	739	64.9
Youth Payment (YP)	400	248	321	73	29.4	-79	-19.8
Young Parent Payment (YPP)	739	1,401	1,557	156	11.1	818	110.7
Other main benefits	2,823	2,284	2,267	-17	-0.7	-556	-19.7



3. Youth 3.1 Youth Benefits (18 years and over) Young Parent Payment 739 YPP change (%) 1,401 110.7 Last year 11.1 Last quarter 1,557 YP change (%) Sept 16 400 -19.8 Last year Youth Payn ■ June 17 29.4 Last quarter 248 ■ Sept 17 321 3.2. Jobseeker Support by age-group 97,814 25-64 years 25-64 change (%) 95.984 0.0 Last year 97,849 1.9 Last quarter Sept 16 24,470 June 17 18-24 change (%) 18–24 years Sept 17 22,792 -6.5 Last year 0.4 Last quarter 22,877

Benefit summary

Compared to last year

Supported Living Payment

All main benefits

Jobseeker Support

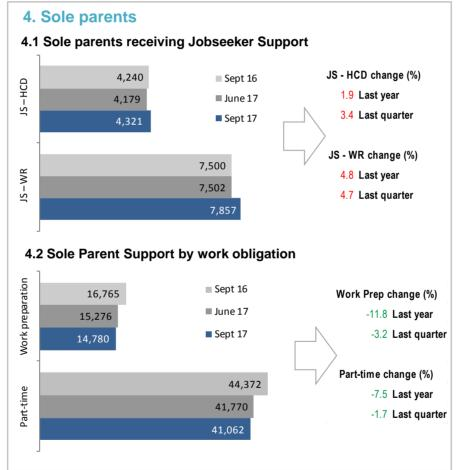
Sole Parent Support

Other main benefits

YP/YPP

J.

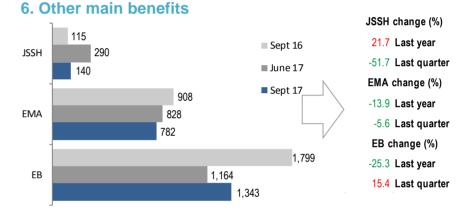
Sept. 2017 compared to Sept. 2016



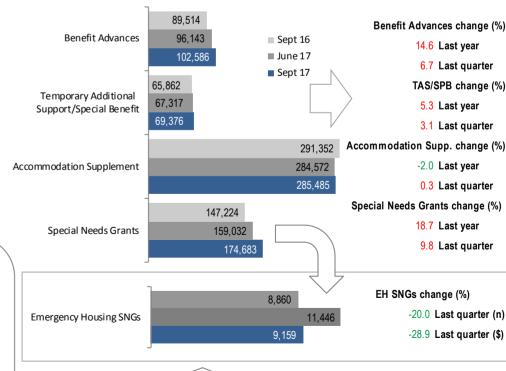
Main Benefits

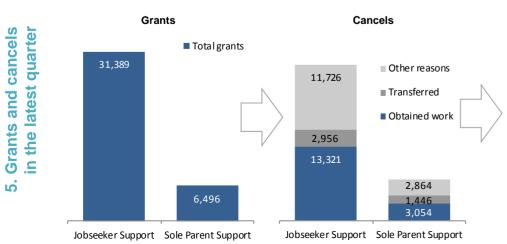
Jobseeker Support (JS)

Disability (JS - HCD)









Difference between Cancels and Grants (%) JS -12.1 SPS 11.8 Proportion of Cancels that obtained work (%) 47.6 SPS 41.5 Proportion of Cancels that transferred to another benefit (%) JS 10.6 SPS 19.6

Sole Parent Support (SPS) Supported Living Payment (SLP) Health Condition or Disability (SLP – HCD) Carers (SLP - Carers) Supported Living Payment Overseas (SLPO) Youth Payment (YP) Young Parent Payment (YPP) Jobseeker Support - Student Hardship (JSSH) Emergency Maintenance Allowance (EMA) Emergency Benefit (EB) Widow's Benefit Overseas (WBO) Sole Parent Support Overseas (SPSO)

Jobseeker Support - Work Ready (JS - WR)

Jobseeker Support - Health Condition or

① Section 7 numbers include all recipients receiving the assistance shown, not only working-age clients

Benefit Advances and Special Needs Grants are the sum of grants over the three months of the quarter (i.e. they are not at the end of quarter).