Monthly Benefits Update – September 2021 New Zealand Government

1,527 increase

in the number of main benefit recipients, when comparing September (359,496) with August 2021 (357,969), and a **9,804 decrease** when compared with September 2020 (369,300).

1,239 increase

in the number of Jobseeker Support recipients, when comparing September (193,632) with August 2021 (192,393), and a 10,485 decrease when compared with September 2020 (204,117).

11.4 percent

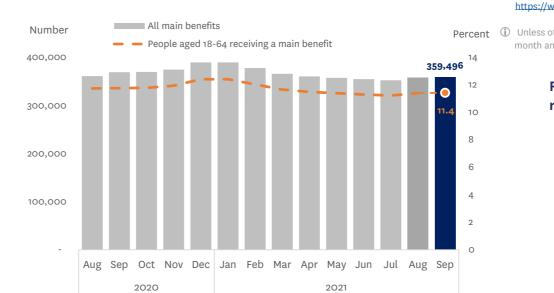
of the estimated New Zealand working-age population received a main benefit as at September 2021.

6.2 percent received Jobseeker Support.

Main benefits

Figure 1. Main benefit categories and sub-categories

	August 2021 Se	eptember 2021		Annual trend
All main benefits	357,969	359,496		
Jobseeker Support (JS)	192,393	193,632		·
Work Ready (JS – WR)	111,213	112,056		~
Health Condition and Disability (JS – HCD)	81,180	81,579		
Sole Parent Support (SPS)	66,609	66,627		\sim
Supported Living Payment (SLP)	94,977	94,599	•	~~~~~~~~~~~~~~~~~~~~~~~~~~~~~~~~~~~~~~~
Health Condition and Disability (SLP – HCD)	85,836	85,503	•	\sim
Carers (SLP – Carers)	9,141	9,093	•	$\sim \sim \sim$
Youth Payment/Young Parent Payment	1,455	1,485		~
Youth Payment (YP)	207	246		\sim
Young Parent Payment (YPP)	1,251	1,239	•	\sim
Other main benefits	2,538	3,150		·/
Emergency Benefit (EB)	1,764	2,193		\sim
Emergency Maintenance Allowance (EMA)	687	696		\sim
Jobseeker Support Student Hardship (JSSH)	84	264		<u> </u>



- Pacific peoples

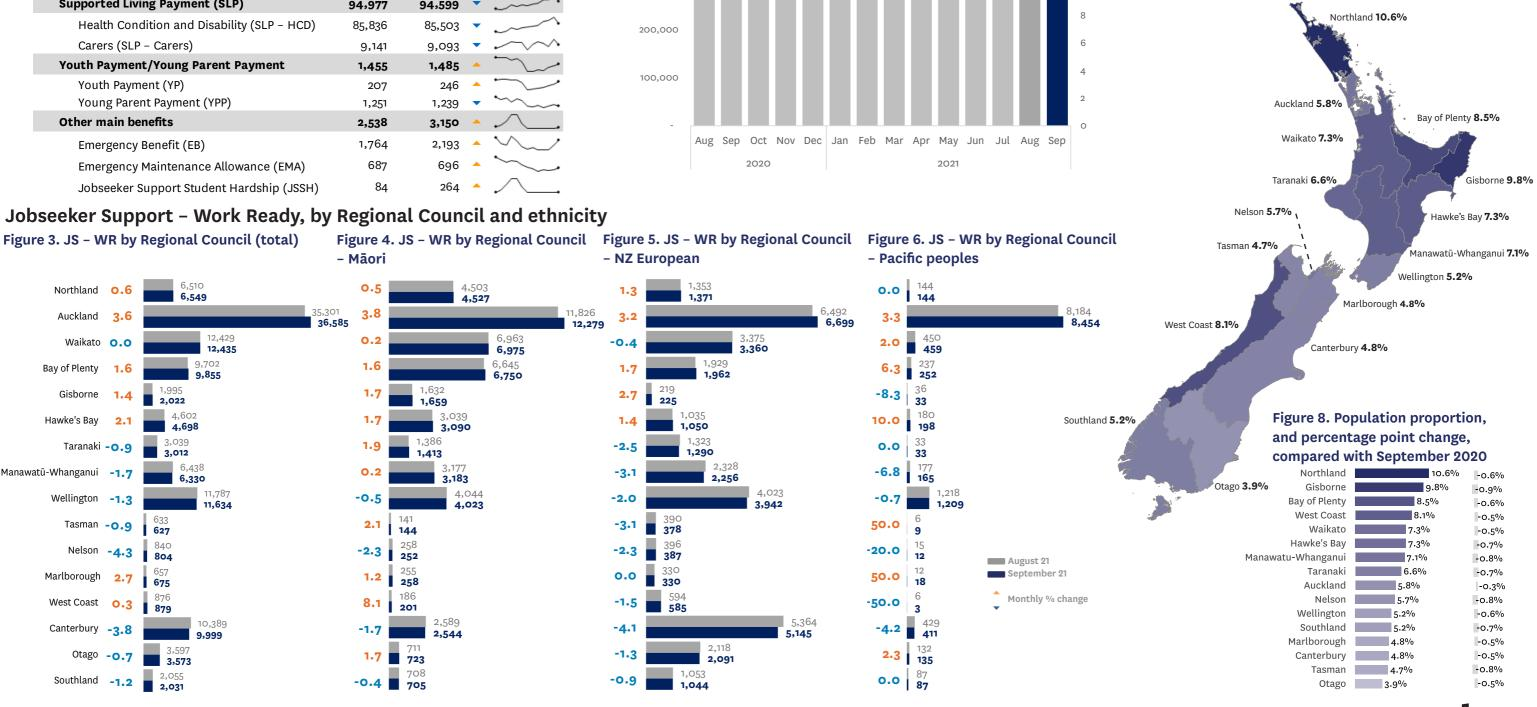


Figure 2. All main benefits, timeseries





8,106 cancels into work

for all main benefits in September 2021, from 9,255 in August 2021.

7,818 cancels into work in September 2020.

(i) From 12 February 2021, the Ministry of Social Development is applying a range of new confidentialit procedures to public data releases. These procedures will continue to protect client information while making more data available. To find out how we have changed the way we work with client information visit:

https://www.msd.govt.nz/about-msd-and-our-work/tools/how-we-keep-data-private.html

① Unless otherwise noted, monthly numbers presented in this document are as at the end of the month and clients reported on are working age (i.e. aged 18-64).

Figure 7. Population proportion of 18-64 year olds receiving Jobseeker Support, by Regional Council

Jobseeker Support and Jobseeker Support - Work Ready

Figure 9. Jobseeker Support - Work Ready, by ethnicity

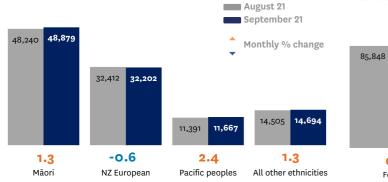


Figure 10. Jobseeker Support, by gender

(i) From 2 December 2019, a "Gender diverse" option was made available for our clients to choose from. We expect the numbers in this category to increase over time.

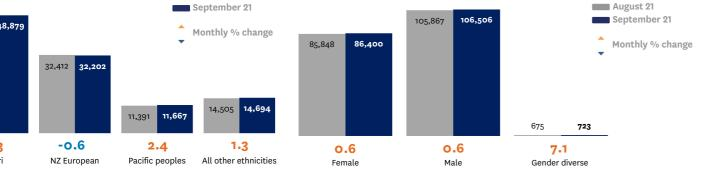
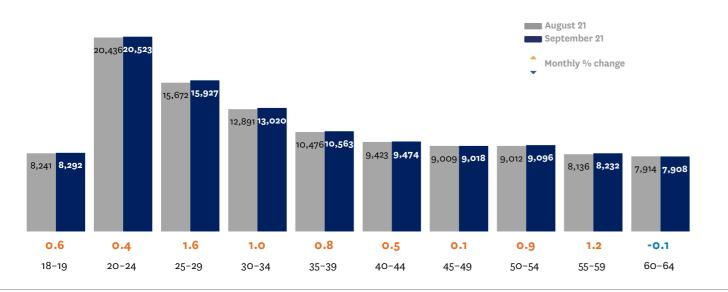
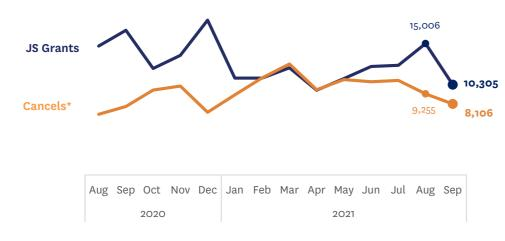


Figure 11. Jobseeker Support - Work Ready, by age groups



Grants and cancellations

Figure 12. Grants for Jobseeker Support, and cancellations due to obtaining work for all main benefits, timeseries



* This includes cancellations of any main benefit due to obtaining work.

Supplementary benefits and hardship assistance

① Supplementary benefits and hardship assistance numbers include all clients, not only working-age clients. Benefit Advances and Special Needs Grants (SNGs) are the sum of grants in the month. The sum of Special Needs Grants also includes Food SNGs.

Figure 13. Supplementary benefits

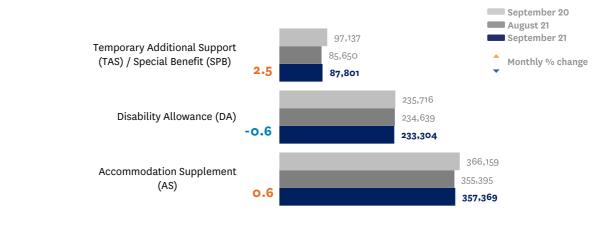


Figure 14. Hardship assistance

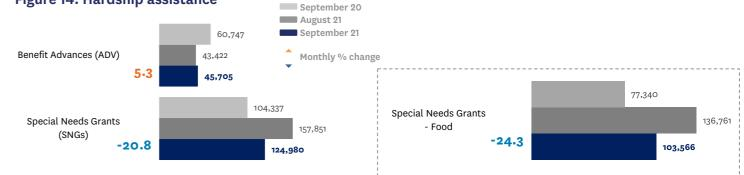


Figure 15. Special Needs Grants for food, by Regional Council

