Income Support | Monthly Benefits Update | July 2022

Main benefits population percentage

11.0 "

of the estimated working-age population received a main benefit as at July 2022.

Main benefits

recipients (Graph 1)

↑ **1,122** increase

when comparing July 2022 (345,744) with June 2022 (344,622).

Main benefits

cancels into work (Graph 5)

↓ **2,406** decrease

when comparing July 2022 (5,907) with June 2022 (8,313).

Jobseeker Support Work Ready recipients

(Graph 10)

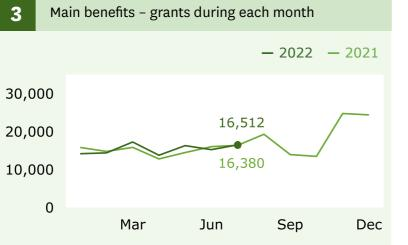
567 increase

when comparing July 2022 (100,653) with June 2022 (100,086).

* Ethnicity is reported using 'total response' methodology. Total response ethnicity percentages are calculated by dividing the number of people who identify with each ethnic group by the total number of people who report an ethnicity (this excludes people who have not specified an ethnicity). For more information, please go to: www.msd.govt.nz/about-msd-andour-work/tools/how-we-report-ethnicity.html

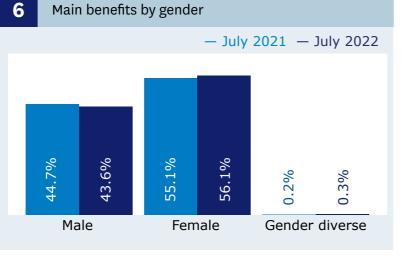
For the full set of data and supporting information, please go to: www.msd.govt.nz/about-msdand-our-work/publications-resources/statistics/ monthly-reporting/

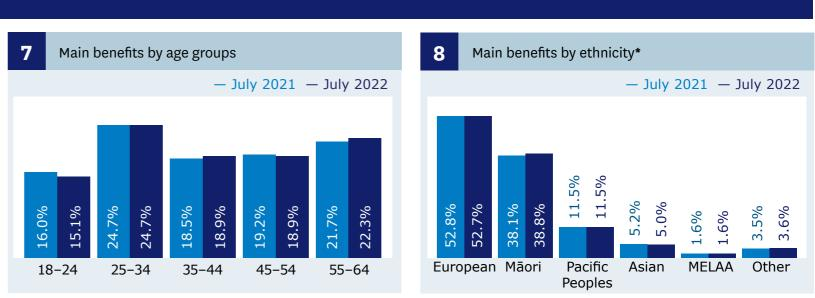






Main benefits demographics

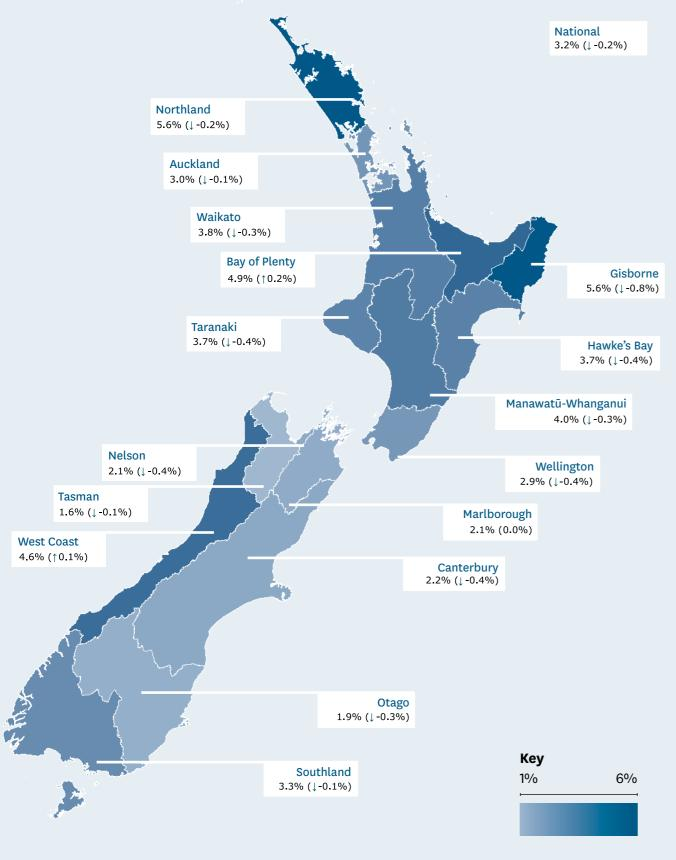


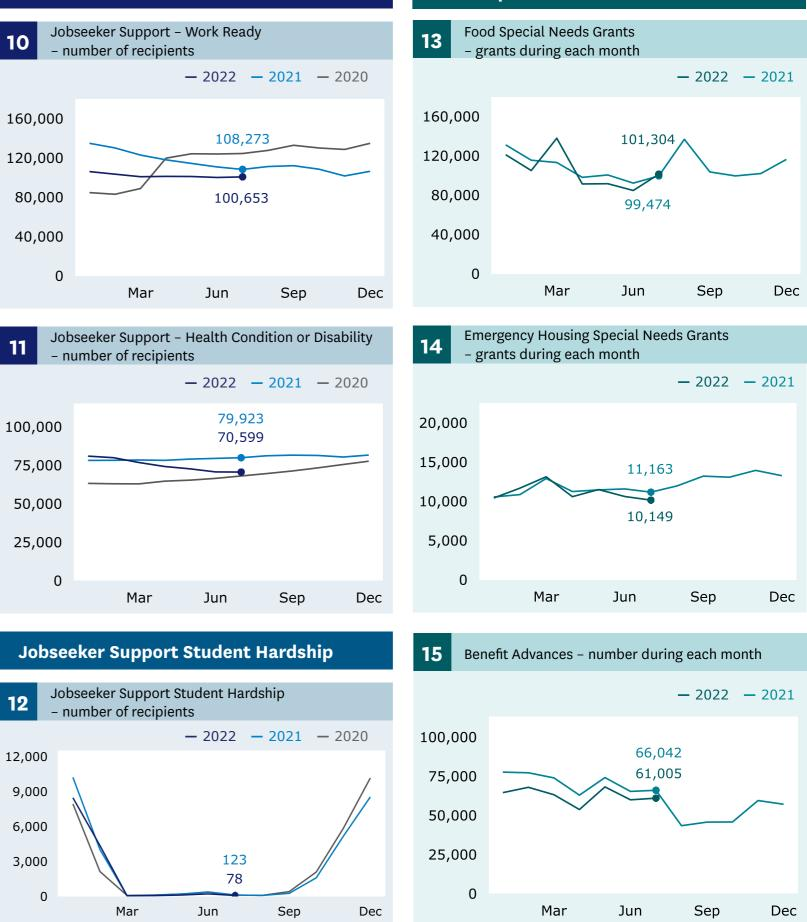


Jobseeker Support

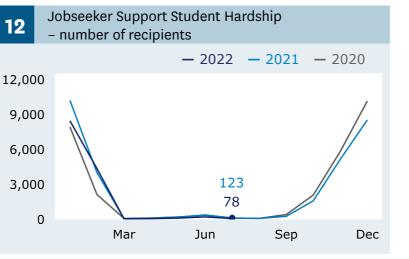
9

Population proportion receiving Jobseeker Support - Work Ready and percentage point change, compared with the previous year, by Regional Council





11		oseeker Support – Health Condition or Disability umber of recipients						14
				- 2022	- 2021	— 2020		
100,000				79,9 70,5				20,0
75,000								15,0
50,	000							10,0
25,	000							5,0
	0	N	lar	Jun	Son	De	C	
		۱۰	iai	Juli	Sep	De	L	



2 of 2

Hardship assistance

MINISTRY OF SOCIAL DEVELOPMENT

MANATŪ WHAKAHJATO ORA